FOR LEASE

Brickyard Square

24 Calef Highway | Epping, NH



....

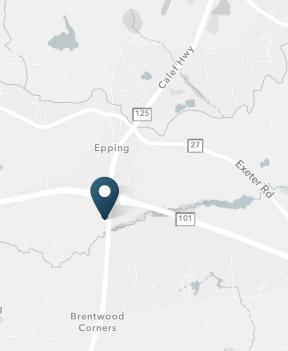
DEALS

OLD NAVY

Brickyard Square 24 Calef Highway | Epping, NH







1,218 - 1,258 SF Available

1,000 - 15,000 SF Pad Available

251,000 SF gla

Contact Broker Asking Price

DESCRIPTION

- Strategically positioned off Routes 101 and 125, offering exceptional signage visibility at a heavily trafficked intersection.
- Benefit from steady foot traffic generated by prominent anchors such as an 80,000 SF Market Basket, 12-screen O'Neil Cinema and NH State Liquor.
- Over 3 Million visitors recorded at Brickyard Square in 2023 alone.
- Placed in the fastest-growing trade area in New Hampshire, with close proximity to University of New Hampshire and directly across the street from major retailers like Lowe's and Walmart Super Center.
- Brickyard Square is home to local favorites such as Popovers, Beach Plum, Lucas Salon, Parcel Room, and The Community Oven.

CO-TENANTS INCLUDE

Marshalls



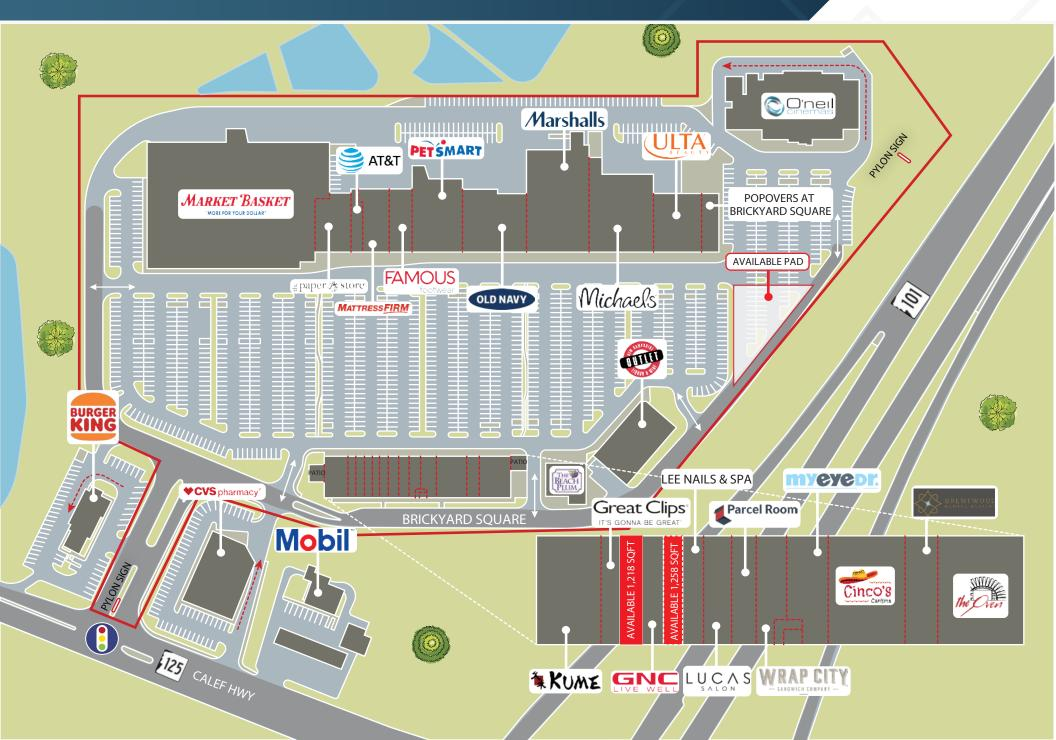


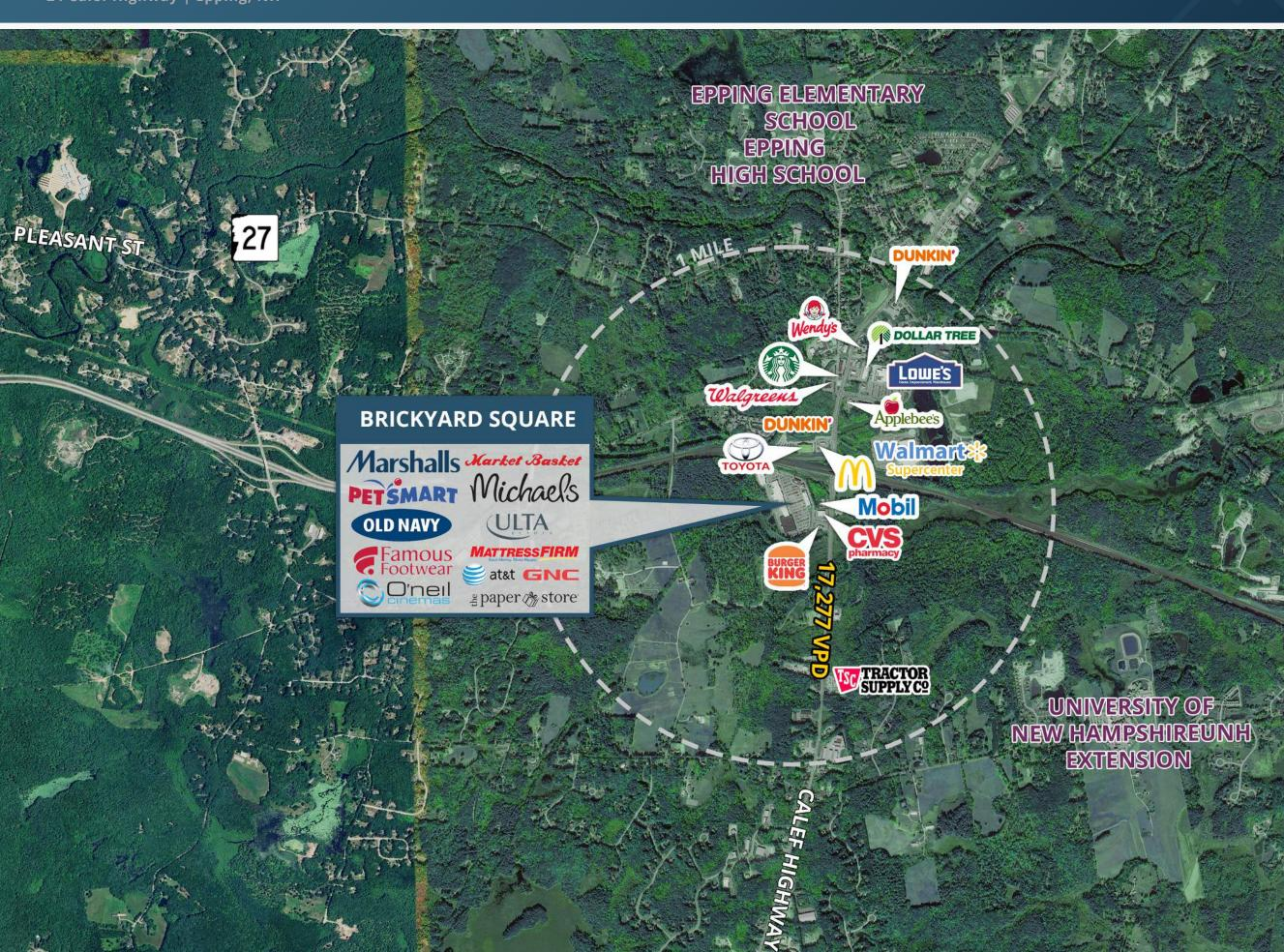
TRAFFIC COUNTS

Calef Highway	17,277 VPD
State Rte 101	47,475 VPD
Year: 2020 Source: Esri	

Brickyard Square 24 Calef Highway | Epping, NH













FEDDING RD





Hedding Ro

DEMOGRAPHIC HIGHLIGHTS

Population	1 mile	3 miles	5 miles
2023 Estimated Population	1,046	8,867	24,951
2028 Projected Population	1,050	9,145	25,566
Projected Annual Growth Rate 2023 to 2028	0.08%	0.62%	0.49%
Daytime Population			
2023 Daytime Population	730	6,285	20,401
Workers	294	2,438	9,132
Residents	436	3,847	est [11,2699
Income			
2023 Est. Average Household Income	\$195,956	\$143,928	\$137,993
2023 Est. Median Household Income	\$156,766	\$114,179	\$108,272
Households & Growth			
2023 Estimated Households	366	3,407	9,608
2028 Estimated Households	369	3,549	9,915
Projected Annual Growth Rate 2023 to 2028	0.16%	0.82%	0.63%
Race & Ethnicity			
2023 Est. White	94%	94%	93%
2023 Est. Black or African American	0%	0%	0%
2023 Est. Asian or Pacific Islander	2%	1%	1%
2023 Est. American Indian or Native Alaskan	0%	0%	0%
2023 Est. Other Races	1%	1%	1%
2023 Est. Hispanic	1%	2%	2%

> Want more? Contact us for a complete demographic, foot-traffic, and mobile data insights report.



Epping

Color Hand

27

101

Middle Rd

Eterer

Po

.

125

Brentwood

Corners

Spruce Swamp

Lyford



SRS Real Estate Partners 400 Fifth Avenue, Suite 105 Waltham, MA 02451 857.263.3839 Bryan Wright 617.245.0671 bryan.wright@srsre.com

Christian G. Janelle 617.872.1115 chris.janelle@srsre.com

Sam Mazza 617.880.7618 samantha.mazza@srsre.com

Jonathan Lapat Broker of Record

SRSRE.COM

© SRS Real Estate Partners

The information presented was obtained from sources deemed reliable; however SRS Real Estate Partners does not guarantee its completeness or accuracy.